## Cesar Chavez High

Comprehensive Academic Report

Stockton Unified School District

Legend \*\* Embargoed --- No Data \* Data Suppressed

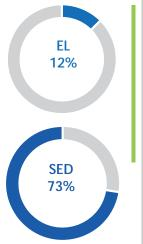
Preliminary School District State

N, % = School

## Demographics

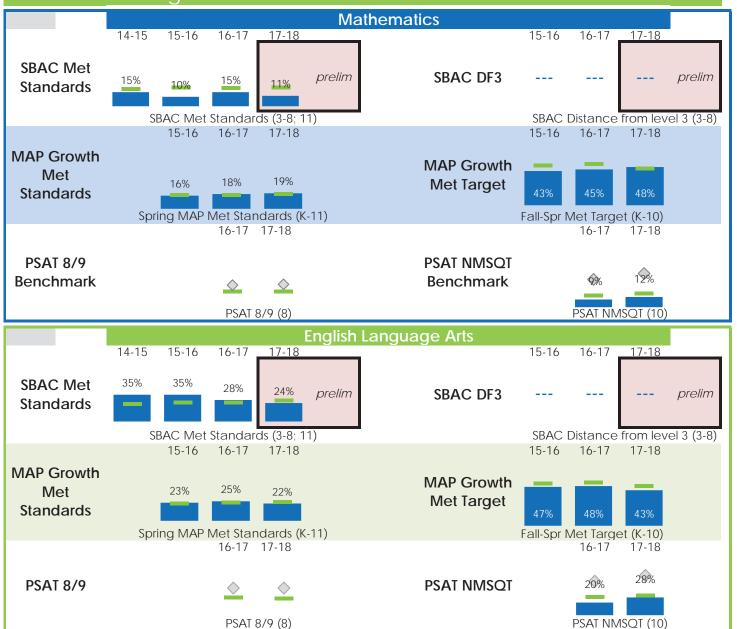
2017-2018

Enrollment	2116				
American Indian	Race/Ethnicity 2%				
African American	15%				
Asian	19%				
Filipino	7%				
Hispanic	50%				
Pacific Islander	1%				
White	5%				
Two or More	1%				
Not Reported	0%				

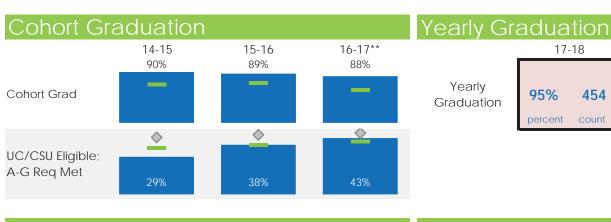


## Student Learning

RA 071718

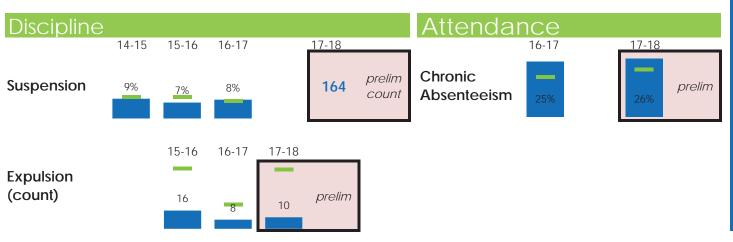


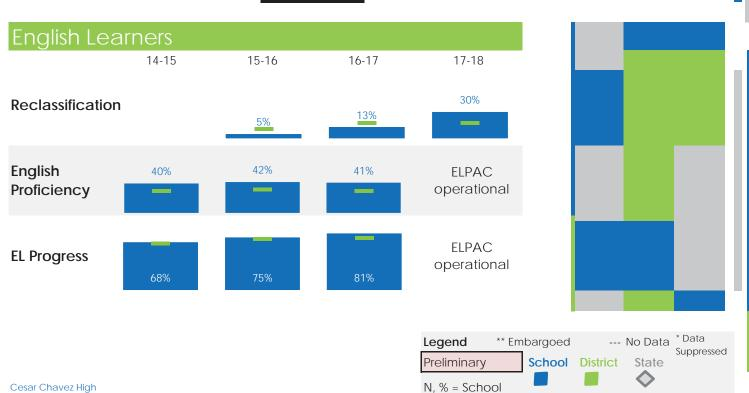
uly 2018





Advanced Placement					Earned Credits (Graduates)				
	Course Complete		Exams Taken		Exams Passed			Chavez High	Stockton USD
	School	SUSD	School	SUSD	School	SUSD	15-16	287	263
16-17	95%	94%	66%	84%	25%	19%	16-17	294	261
17-18	94%	94%	38%	85%	21%	16%	17-18	287	259





2 RA 071718